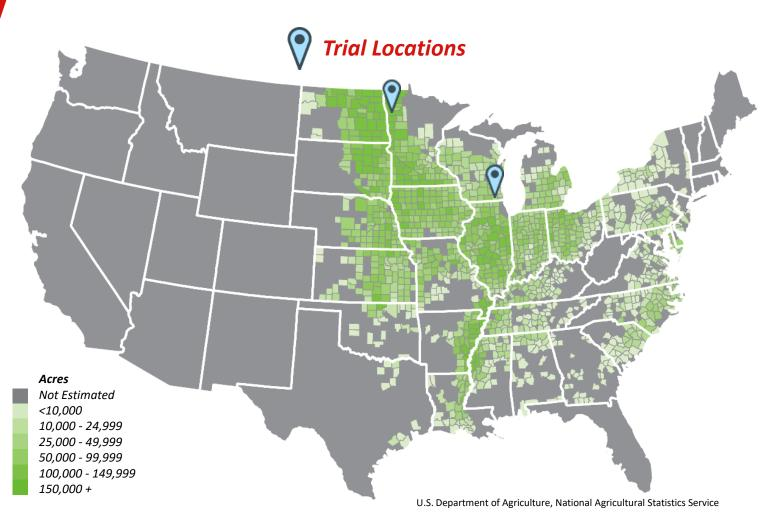




Talc USA Trial Results

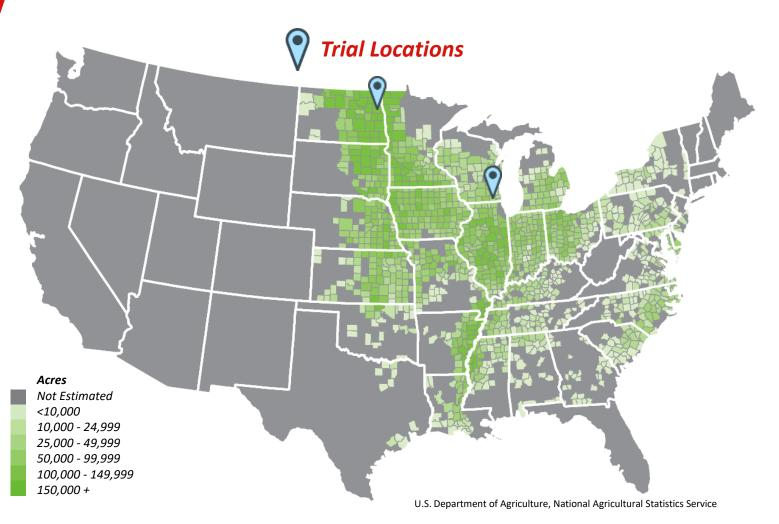
Inceptive + MicroSURGE for Soybeans 2023 Soybean Trial Locations and Yield Results



Location	Yield Increase
MN	-2.1 bu/ac
WI	1.75 bu/ac
Averaged Results	
Yield Increase	-0.2 bu/ac



Inceptive + MicroSURGE for Soybeans + Molybdenum 2023 Soybean Trial Locations and Yield Results

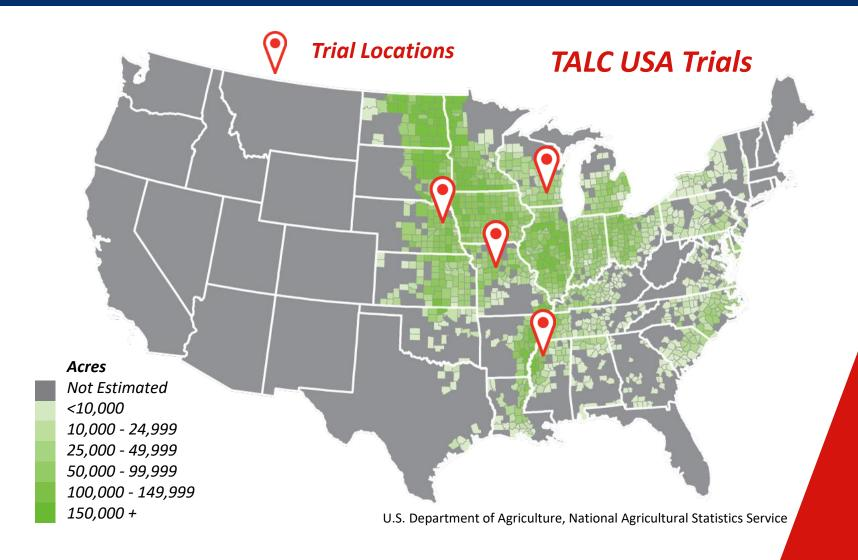


Location	Yield Increase
ND	-0.60 bu/ac
WI	3.96 bu/ac
Averaged Results	
Yield Increase	1.68 bu/ac



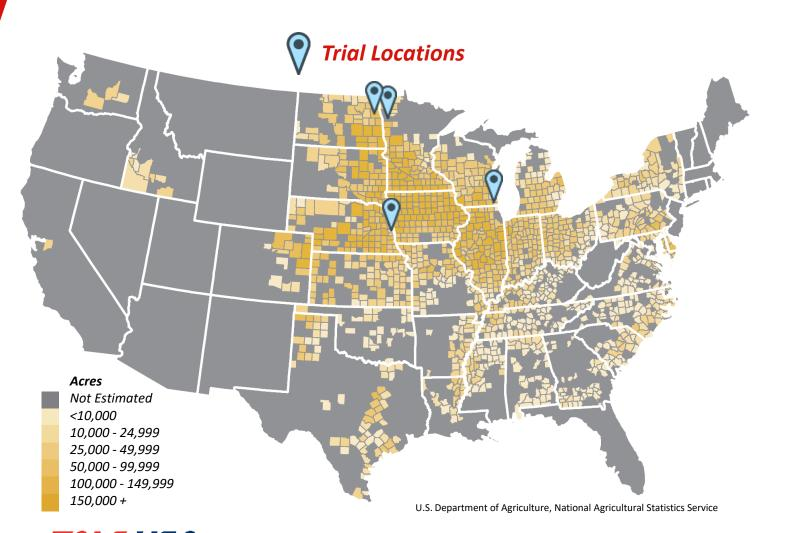
Talc USA Soybeans Trial Locations and Yield Results MicroSURGE + Inceptive - 2016-2021

Location	Yield Increase
Mississippi	3.3 bu/ac
Missouri	3.5 bu/ac
Nebraska	3.6 bu/ac
Wisconsin	3.1 bu/ac
Averaged Results	
Yield Increase	3.4 bi/ac
Grower ROI @\$14/bu	\$40.44/ac





Inceptive + MicroSURGE for Corn 2023 Corn Trial Locations and Yield Results

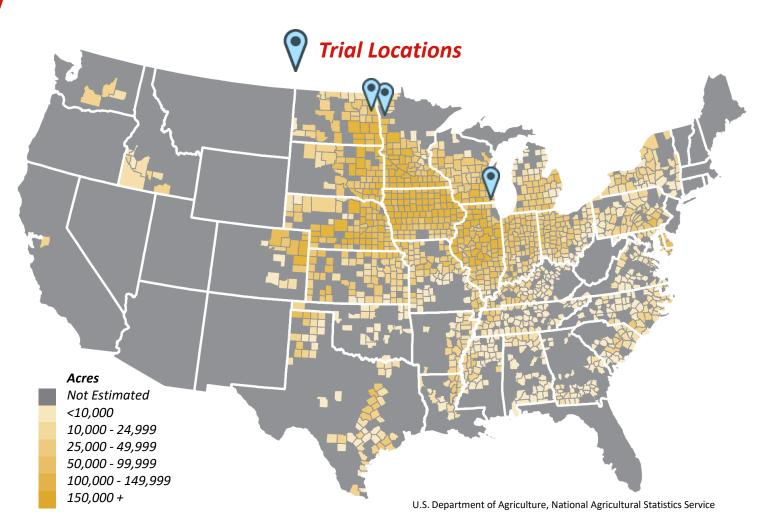


Yield Increase
2.2 bu/ac
11 bu/ac
0.1 bu/ac
8.81 bu/ac
6.1 bu/ac
5.9 bu/ac

Location	Yield
Liquid MicroSURGE + Inceptive	Increase
WI	11.6 bu/ac



Inceptive + Dry MicroSURGE for Corn + Molybdenum 2023 Corn Trial Locations and Yield Results



Location BRANDT EnzUp SeedFlow Zn	Yield Increase
MN	4.2 bu/ac
ND	5.4 bu/ac
WI	9.01 bu/ac
Averaged Results	
Yield Increase	6.2 bu/ac



Tale USA Corn Trial Locations and Yield Results with

Yield Increase

7.8 bu/ac

\$42.74

Location

Yield Increase

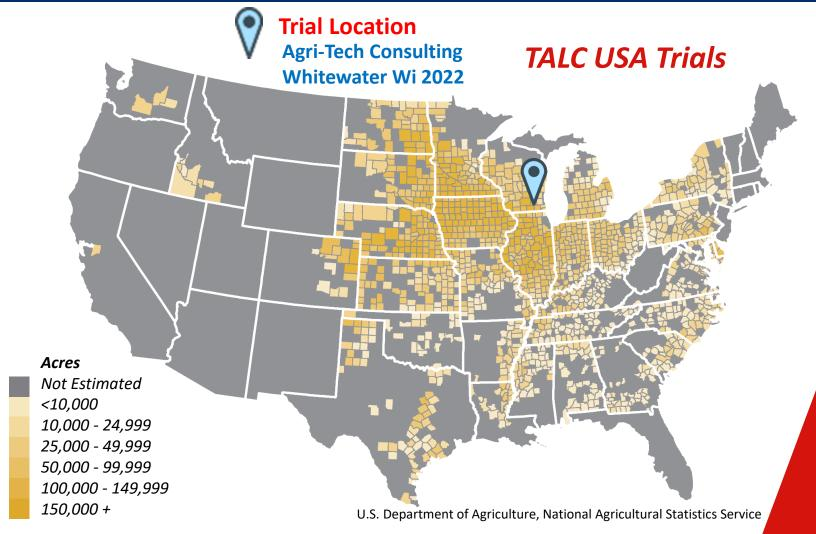
Grower ROI @\$6/bu

Agri-Tech Whitewater Wi 2022	4.81 bu/ac
KayJay AG Wilkin County Mn 2022	3.7# bu/ac
Agri-Tech Whitewater Wi 2022	12.8 bu/ac
Cedar County Ne 2022 Norman County Mn 2022	10.9bu/ac 8.0 bu/ac
Illinois Iowa	7.4 bu/ac 5 bu/ac
Michigan Minnesota	17.7 bu/ac 5.9 bu/ac
Aississippi Aissouri	6 bu/ac 6.1 bu/ac
Nebraska Tennessee	6.8 bu/ac 5.5 bu/ac
Wisconsin Averaged Results	8.9 bu/ac



Talc USA Corn Trial MicroSURGE + Inceptive vs Pivot Bio 2022

Treatment	Yield
Control 100% Fertilizer	252.1 bu/ac
Control 80% Fertilizer	229.2 bu/ac
Dry MicroSURGE Inceptive 80% Fertilizer	242 bu/ac
Dry Pivot Bio 80% Fertilizer	241 bu/ac
Results	
MicroSURGE + Inceptive 13 bu more than 80% Control and 1 bu more than Pivot Bio	
More yield and about \$20/Acre less cost than Pivot Bio	

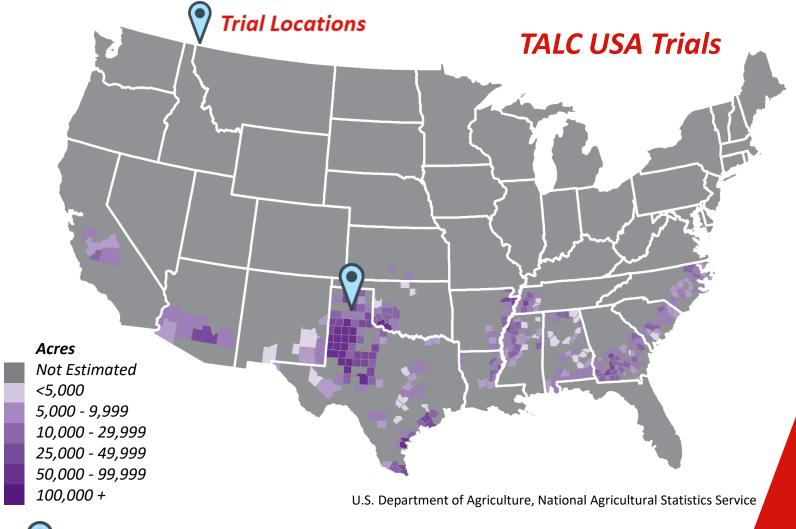






2022 Cotton Trial Locations and Yield Results using Inceptive to control Nematodes

Location	Yield Increase
Cotton Center Texas Susceptible variety	304 # lint/ac
Cotton Center Texas Resistant variety	-55# lint/ac
*Susceptible variety with Inceptive out yielded the resistant variety	
Averaged Results	
Yield Increase	125# lint/ac
Grower ROI @ \$.80/#	\$97.36/ac

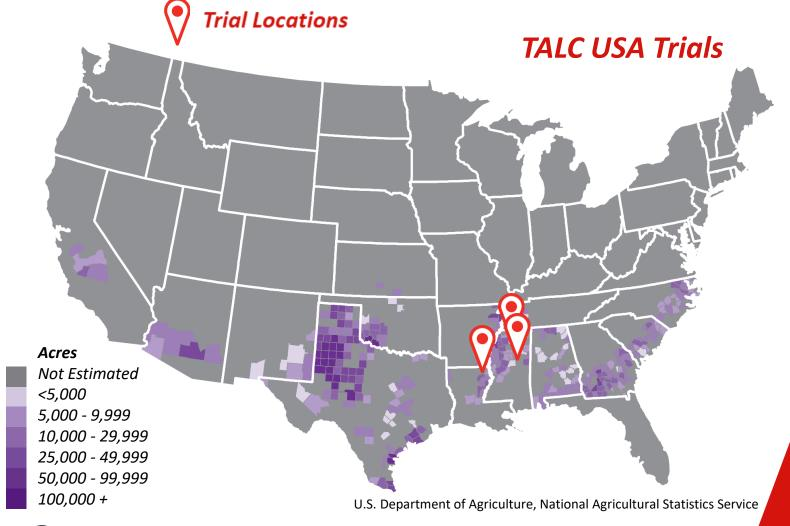






Talc USA Cotton Trial Locations and Yield Results using MicroSURGE + Inceptive

Location	Yield Increase
Richland Parish, Mississippi 2020	-5# lint/ac
Yazoo County, Mississippi 2020	144# lint/ac
Hinds County, Mississippi 2020	48# lint/ac
Averaged Results	
Yield Increase	62# lint/ac
Grower ROI @ \$.80/#	\$46.41/ac

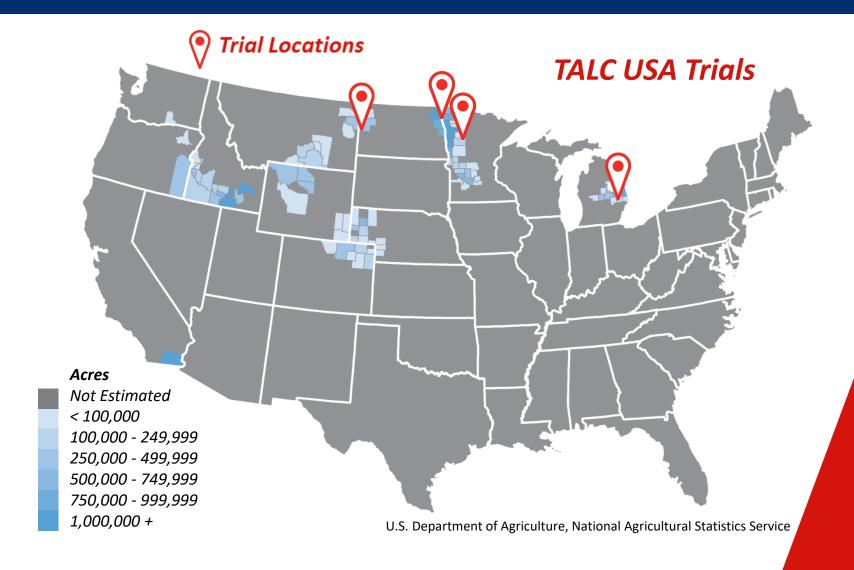






Sugar Beet Trial Locations and Yield Results Dry MicroSURGE Sugarbeet + Inceptive

Location	Yield Increase
Minnesota 2019-2022	\$77/ac
Richland Co Montana 2021	\$65/ac
North Dakota 2019- 2022	\$72/ac
Michigan 2021	\$31/ac
Averaged Results	
\$/ac Increase	\$61/ac
Grower ROI	\$56/ac





Dry Field Bean Trial Locations and Yield Results Dry Field Bean MicroSURGE + Inceptive

Location	Yield Increase
Agri-Tech Whitewater Wi 2021	341#/ac
Agri-Tech Whitewater Wi 2022	451#/ac
Ayr, North Dakota 2022	270#/ac
Averaged Results	
Yield Increase	354#/ac
Grower ROI @ \$.40/#	\$132.77/ac

